



## S/Y IPANEMA 58



Length  
**17.8m** 58.4 ft.



Guests  
**15**

















Cabins  
**4**



Crew  
**2**

# S/Y IPANEMA 58

- |  |   |   |   |   |
|--|---|---|---|---|
| <br>Barbecue        | <br>Fridge             | <br>Kitchen          | <br>Microwave    | <br>Shower       |
| <br>Snorkeling gear | <br>Tender             | <br>Air Conditioning | <br>Paddle Board | <br>Sound System |
| <br>Television      | <br>Towable water toys | <br>Waterski         | <br>WC           | <br>Wifi         |





# EXTERIOR DESIGN











# INTERIOR DESIGN











# GALLERY LIFESTYLE









# Specifications



Low rate per day

5 200 €



High rate per day

5 200 €



Summer low rate per week

36 400 €



Summer high rate per week

36 400 €



Winter low rate per week

36 400 €



Winter high rate per week

36 400 €



Builder

Fontaine Pajot



Year built

2018



Year refit

2020



Length

17.8 m



Guests Cruising

15



Cabins

4

Winter Cruising Area(s)

West Mediterranean

Summer Cruising Area(s)

West Mediterranean

Crew

2

Max speed

15 knots

Cruising speed

7 knots

Fuel consumption

30 Litre/H

Type of cabins

4 (4 x Double Cabin)